MOEN

Buy it for looks. Buy it for life.®

SINK DESCRIPTION

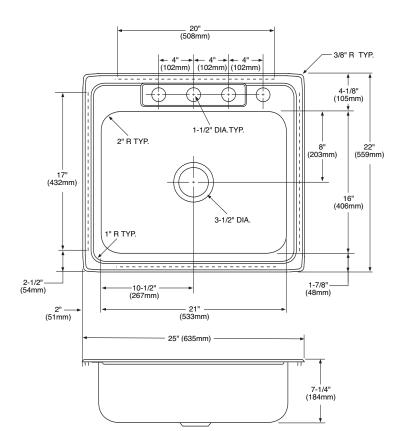
- Manufactured of 20 gauge, type 301 nickel-bearing stainless steel
- The large bowl is a minimum of 21" x 16" x 7-1/4"
- The sink ledge has four fixture mounting holes, 1-1/2" in diameter and 4" on center
- Has one 3-1/2" diameter recessed drain opening
- Soundshield undercoating maximizes sound deadening and inhibits condensation
- The exposed surfaces are polished to a lustrous satin tone finish
- Includes all necessary mounting hardware

CUT OUT DIMENSIONS

 Cut out dimensions are 24-3/8" x 21-3/8", with a 3/8" corner radius. A tolerance of plus or minus1/16" is acceptable

STANDARDS

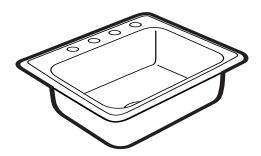
- Third party certified by IAPMO to meet ASME A112.19.3 and all applicable specifications referenced therein.
 WARRANTY
- Warranted for ten years against material or manufacturing defects



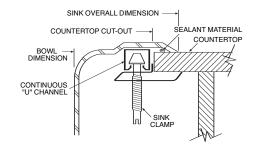
CRITICAL DIMENSIONS

(DO NOT SCALE)

Specifications



Camelot[®] Single Bowl Kitchen Sink Model: 22224 (K-2522-4)



Installation Detail

FOR MORE INFORMATION CALL: 1-800-BUY-MOEN www.moen.com