

Buy it for looks. Buy it for life.®

## SINK DESCRIPTION

- Manufactured of 20 gauge, type 301 nickel-bearing stainless steel
- The large bowl is a minimum of 12" x 10" x 5-1/2"
- The sink ledge has two fixture mounting holes, 1-11/32" in diameter and 4" on center
- Has one 2" diameter SEALTITE recessed drain
- Soundshield undercoating maximizes sound deadening and inhibits condensation
- The exposed surfaces are polished to a lustrous satin tone finish
- Includes all necessary mounting hardware

### **CUT OUT DIMENSIONS**

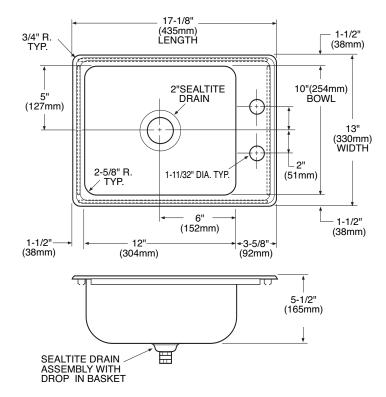
 Cut out dimensions are 12-1/2" x 16-5/8", with a 3/4" corner radius. A tolerance of plus or minus 1/16" is acceptable

### **STANDARDS**

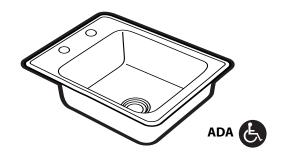
 Third party certified by IAPMO to meet ASME A112.19.3 and all applicable specifications referenced therein.
 Also meets applicable requirements of ANSI A117.1

# **WARRANTY**

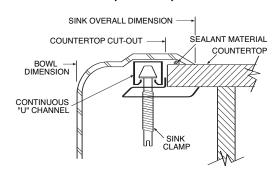
 Warranted for ten years against material or manufacturing defects



# Specifications



Camelot<sup>®</sup>
Single Bowl Bar Sink
Model: 22246
(K-1317-2)



**Installation Detail** 

# **CRITICAL DIMENSIONS**

(DO NOT SCALE)

FOR MORE INFORMATION CALL: 1-800-BUY-MOEN www.moen.com