MOEN

Buy it for looks. Buy it for life.®

SINK DESCRIPTION

- Manufactured of 22 gauge, type 301 nickel-bearing stainless steel
- Two bowls, large bowl is 21" x 16" x 6-3/8" and the small bowl is 7-1/2" x 16" x 5-1/2"
- The sink ledge has four fixture mounting holes, 1-1/2" in diameter and 4" on center
- Has two 3-1/2" diameter recessed drain openings
- Soundshield undercoating maximizes sound deadening and inhibits condensation
- The exposed surfaces are polished to a lustrous satin tone finish
- Includes all necessary mounting hardware

CUT OUT DIMENSIONS

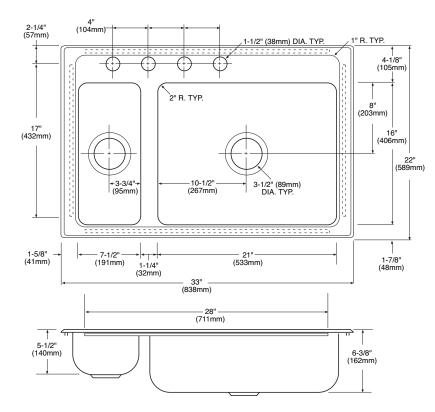
• Cut out dimensions are 32-3/8" x 21-3/8", with a 3/8" corner radius. A tolerance of plus or minus 1/16" is acceptable

STANDARDS

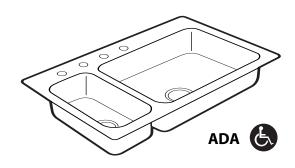
• Third party certified by IAPMO to meet ASME A112.19.3 and all applicable specifications referenced therein. Also meets applicable requirements of ANSI A117.1

WARRANTY

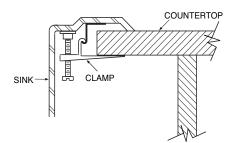
 Warranted for five years against material or manufacturing defects



Specifications



Excalibur[®] Double Bowl Kitchen Sink Model: 22823 (ESL-3322-4)



Installation Detail

CRITICAL DIMENSIONS

(DO NOT SCALE)